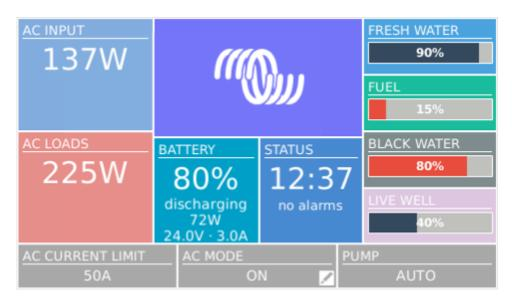
# Pump auto start/stop with Color Control GX

## Introduction

The CCGX internal relay can be used to start a pump. With this functionality you can open or close the relay based on a tank level.

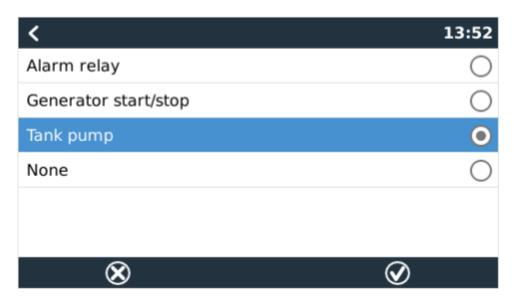
### Mobile/automotive overview

On this overview you can easily see all the attached tank sensors levels and control a pump. It is also possible to change Multi/Quattro AC current limit and mode when available.



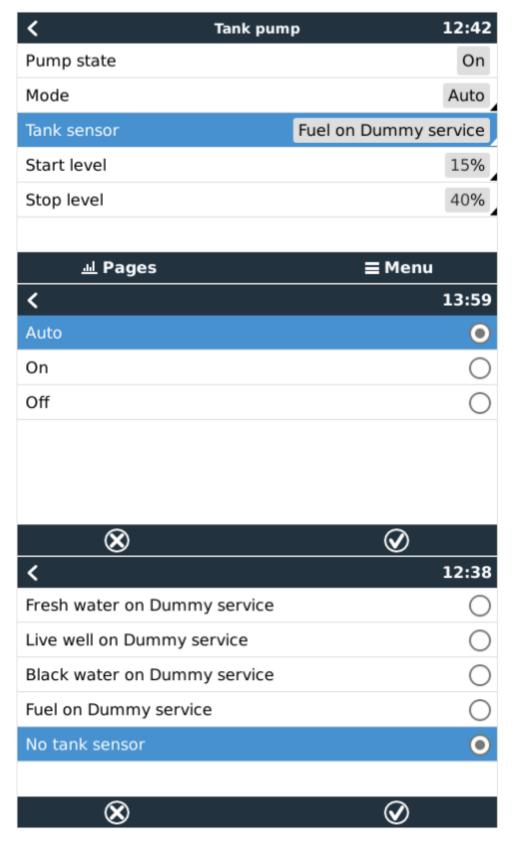
# **Enable pump start/stop**

To enable the pump start/stop functionality go to Settings→ Relay and set the function to "Tank pump", once enabled the tank pump configuration page will be available.



#### Configuration

Pump start/stop configuration page is located in Settings → Tank pump.



#### Mode:

- Auto: Start and stop the pump based on level settings
- On: Pump always on

• Off: Pump always off

**Tank sensor**: Select which sensor will be monitored to start/stop the pump when the "Auto" mode is enabled.

**Start level:** When the tank level reaches this value the pump will be started.

**Stop level:** When the tank level reaches this value the pump will be stopped.

From:

https://www.victronenergy.com/live/ - Victron Energy

Permanent link:

https://www.victronenergy.com/live/ccgx:pump\_start\_stop?rev=1469016434

Last update: 2016-07-20 14:07

